

# N 87 SERIES CHEMICALLY RESISTANT GAS SAMPLING PUMPS



## ADVANTAGES

- High chemical resistance
- Robust design
- Copes well with vapor and condensation
- High level of performance in a compact siz
- High level of gas tightness: approx. 6 x 10<sup>-3</sup> mbar x l/s

## POSSIBLE AREAS OF USE

- Environmental monitoring especially in stationary emission measurement technology (CEMS)
- Process industry
- Chemical industry

Modula

Please visit our website www.knf.com to get more information

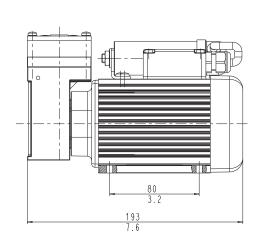
PERFORMANCE DATA		
Series model	N 87	
Material design	TT.9 E	
Pump head	PVDF	
Diaphragm	PTFE-coated	
Valves	FFPM	
Flow rate at atm. pressure (I/min)	7.5	
Ultimate vacuum (mbar abs.)	140	
Max. operating pressure (bar rel./psig)	1.5/21.8	
Permissible ambient temperature (°C)	+5 +40	
Permissible media temperature (°C)	+5 +40	
Weight (kg/lbs)	3.1/6.8	
ELECTRICAL DATA		
Voltage (V)	230	
Motor	Capacitor motor	
Protection class motor	IP 54	
Frequency (Hz)	50	
Power P <sub>1</sub> (W)	60.0	
I <sub>max</sub> (A)	0.30	

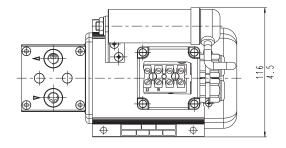
## N 87 TT.9 E

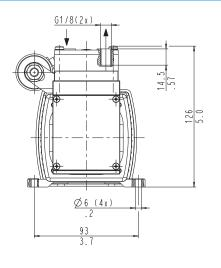
PERFORMANCE DATA					
Series model	Flow rate at atm. pressure (I/min) <sup>1)</sup>	Max. operat- ing pressure (bar rel./psig)	Ultimate vacuum (mbar abs.)		
N 87 TT.9 E	7.5	1.5/21.8	140		

<sup>1)</sup> Liter at STP

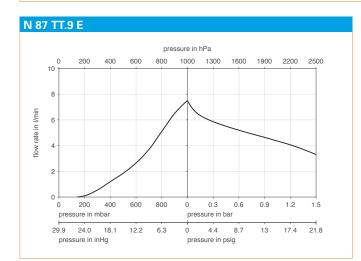
#### N 87 TT.9 E



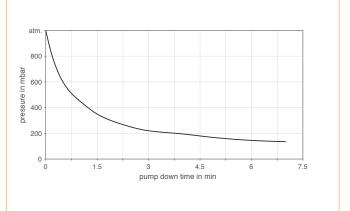




← mm in ►



#### N 87 TT.9 E | PUMP DOWN TIME FOR 5 LITER VESSEL



ACCESSORIES					
Description	Illustration	Part No.	Details		
Hose connector for tube ID 6		123363	PVDF, G1/8		
Inserted screw connection ID 6		014049	PVDF, G1/8		

SPARE PARTS:				
Description	Part No.			
Spare parts kit N 87 TT.9 E (1x valve plate, 1x diaphragm, 2x screw caps)	322292			

The performance values for the series models shown on this data sheet were determined under test conditions. The actual performance values may differ and depend in particular on the usage conditions and therefore on the specific application, on the parameters of the components involved in the user's system and on any technical modifications carried out which deviate from the standard configuration or the as delivered condition. If individual designs have been created for specific customers on the basis of series models, other technical performance data may apply.

Before operation begins, the relevant operating instructions and/or assembly or installation instructions should be read and the safety information contained in these instructions should be noted.

KNF reserves the right to make changes to the product and the associated documentation without prior notice to the customer.



www.knf.com