

NMP830 DC-BI HP SERIES MICRO DIAPHRAGM GAS PUMPS





ADVANTAGES

- Uncontaminated flow
- Customizing available
- Maintenance-free
- Long product life
- High pneumatic performance
- Compact size/high power density
- Can operate in any installed position
- High condensate resistance

- FDA approved wetted material available
- ONE pump for vacuum and pressure application



POSSIBLE AREAS OF USE

- Medical
- Reprographic
- Environment
- Security
- Food

Please visit our website www.knf.com to get more information.

PERFORMANCE DATA					
Series Model	NMP830 HP				
Material design	KPDC-BI	KPDC-BI		KPDC-BI4	
Pump head	PPS				
Diaphragm	EPDM	EPDM		EPDM	
Valves	EPDM	EPDM		EPDM	
Flow rate at atm. pressure (I/min)	5	5		5	
Ultimate vacuum (mbar abs.)	230	230		230	
Ultimate pressure (bar rel)	3	3		3	
Permissible media and ambient temperature (° C/° F)	+5° C to +40° C / 41° F to 104° F (extended temperature range on request)				
Weight (g/oz)	175/6.17				
ELECTRICAL DATA					
Voltage (V)	12	24	12	24	
Motor	Integrated brushless DCBI, 2 wire		Integrated br	Integrated brushless, 4 wire	
I _{max} (A)	0.97	0.63	0.97	0.63	

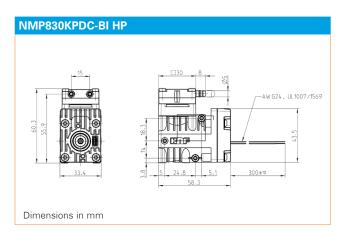
1

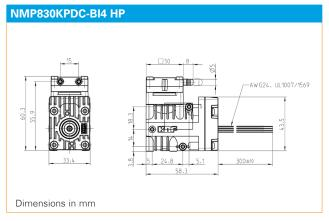
NMP830KPDC-BI HP

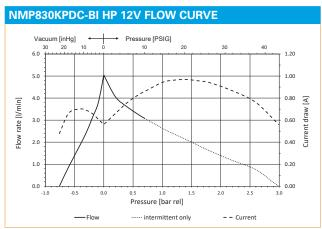
PERFORMANCE DATA					
Series model	Flow rate at atm. pressure (I/min)	Max. operating pressure (bar rel)	Ultimate vacuum (mbar abs.)		
NMP830KPDC-BI HP 12V	5	3	230		
NMP830KPDC-BI HP 24V	5	3	230		

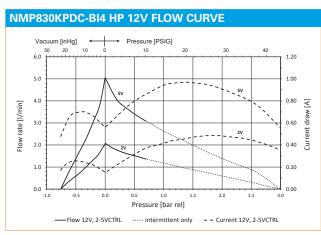
NMP830KPDC-BI4 HP

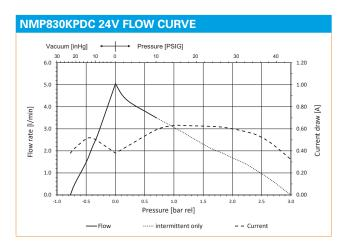
PERFORMANCE DATA					
Series model	Flow rate at atm. pressure (I/min)	Max. operating pressure (bar rel)	Ultimate vacuum (mbar abs.)		
NMP830KPDC-BI4 HP 12V	5	3	230		
NMP830KPDC-BI4 HP 24V	5	3	230		

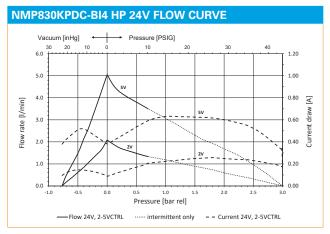














DIGITAL CUSTOMIZATION

Thanks to digital technology, this pump can be quickly adapted to the customer's system. This is done by parametrizing the firmware of the motor at KNF.

OPTIONS CONTRACTOR OF THE PROPERTY OF THE PROP				
Description	Illustration	Part No.	Details	
Connecting plate		>	DN4/6 compression fitting M5 inside thread UNF ¼"28 inside thread	

ACCESSORIES				
Description	Illustration	Part No.	Details	
Silencer		334809	For hose barbs	
Silencer		314005	For DN4/6 connecting plate	

SPARE PARTS				
Description	Illustration	Part No.	Details	
Spare part kit for KP version	6° 6	317273	One Kit per head containing vale and diaphragm. For a double head pump two kits are required.	

The performance values for the series models shown on this data sheet were determined under test conditions. The actual performance values may differ and depend in particular on the usage conditions and therefore on the specific application, on the parameters of the components involved in the user's system and on any technical modifications carried out which deviate from the standard configuration or the as delivered condition.

If individual designs have been created for specific customers on the basis of series models, other technical performance data may apply.

Before operation begins, the relevant operating instructions and/or assembly or installation instructions should be read and the safety information contained in these instructions should be noted.

KNF reserves the right to make changes to the product and the associated documentation without prior notice to the customer.

